## I | ) ENTIV

# **Primis Access Control System**

Video Management System (VMS) Integration



The fully interactive video integration platform for the Primis access control system provides a seamless pane of administration for both access control events and live video feeds.

With more and more system components becoming web-based in terms of end-user usage, organizations are looking for solutions that reduce the number of administrative touch points in order to streamline a user's experience. Identiv looks at video as a vital element of a fully integrated security and access control system, allowing multiple systems to communicate directly across a network.

With our Primis video management system (VMS) integration solution, the Primis system can now connect directly with a Velocity Vision, Milestone, or Exacq VMS and pull the relevant camera live feeds into the Primis browser administration page.

Maintaining a persistent live connection to the VMS system allows for the camera feeds to be seamlessly viewed live.

Primis users are able to view up to 16 video channels in a 4x4 grid directly from the web administration page.

#### AT A GLANCE

- Live video feed
- Full-screen mode with up to 16 simultaneous cameras
- View log events and video from a single page
- Built-in PTZ controls direct from Freedom web GUI

The number of channels and which channels can be adjusted per user and the preferences saved for ease of use. Each channel comes with the ability to manage the PTZ controls directly from the web administration, allowing for greater granular control to focus exactly on what the end user needs.

Using the live integration, Primis administrators can view both the access control event logs from the same page as the camera channels. Every card access event, whether access-granted or accessdenied, the log event will include the camera feed time stamped to that event, giving security guards a single pane to view security events tied to card events across the access control system.

#### Specifications

General					
Supported Manufacturers	Identiv Velocity Vision, Exacq Enterprise (Version 20.03.90), Milestone XProtect Essentials (Version 20.2a)				
Supported Primis Software Versions	Primis v11.2.1.1 and up				
Features					
Add/Manage VMS from Primis	Using the Primis interface, the connection to the VMS server can be added, edited, or removed via IP address of the VMS server				
Configure Connection Security	HTTP or HTTPS can be chosen with the ability to define through which port the Primis system accesses the VMS system				
Definition/Bandwidth	Set quality of video (1 - 10) dependent on bandwidth				
PTZ Controls	Ability to use pan-tilt-zoom controls to adjust camera views				
Live Video Event Tagging	Video clips are tied to card access events (granted and denied), door forced open, and door held open log events				
Camera Explorer	<ul> <li>Window pop-out available with ability to define which camera channels are viewable</li> <li>Ability to save preferences</li> <li>Grids available include 1, 2x2, 3x3, 4x3 and 4x4, up to 16 camera channels</li> </ul>				
Camera Channel Map Icon	<ul> <li>Ability to place a camera icon in a map window associated with a specific location</li> <li>Hovering over this camera will bring up a built-in pop-up view of the camera channel feed</li> </ul>				



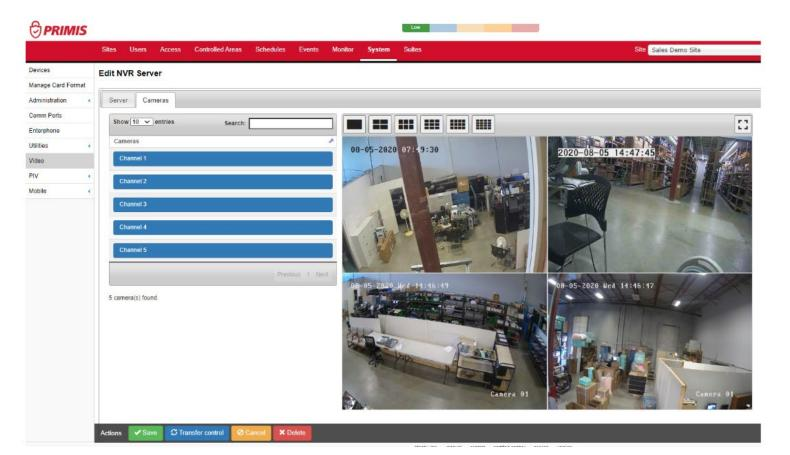
### Figure 1: VMS Configuration

🖯 PRIMIS				Low		
	Sites Users	Access Controlled Areas	Schedules Events	Monitor System	Suites M	uster
Devices	Edit NVR Server					
Manage Card Format						
Administration 4	Server Came	ras				
Comm Ports	Name	Velocity Vision Main Campus				
Enterphone •	Description	Velocity Vision Main Campus				
Utilities 4	Туре	Milestone Enterprise	]			
AMS	Protocol	http	•			
IDS Systems	Server Address	192.168.123.250				
Video	Port	8080				
PIV .	User Name	jsmith				
Active Directory	Password Video Quality					
ASSAABLOY	Sync Server	10 centos.freedomlite.com : 10.0	• 108			
Mobile 4	Sync Server	centos.needoninte.com. 10.0	.0.100			
IDENTIV EG-2 Devices						
	Actions Save	Transfer control	ancel 🗙 Delete			
				ldentiv,	Inc. • online manual	contact · certified partner · service · version

© 2023 Identiv, Inc. | All Rights Reserved



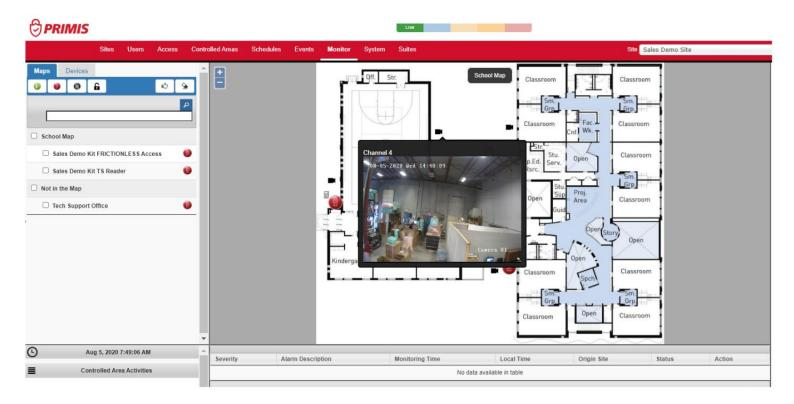
#### Figure 2: Direct Channel Camera Views



#### Figure 3: Card Access Event Tagging



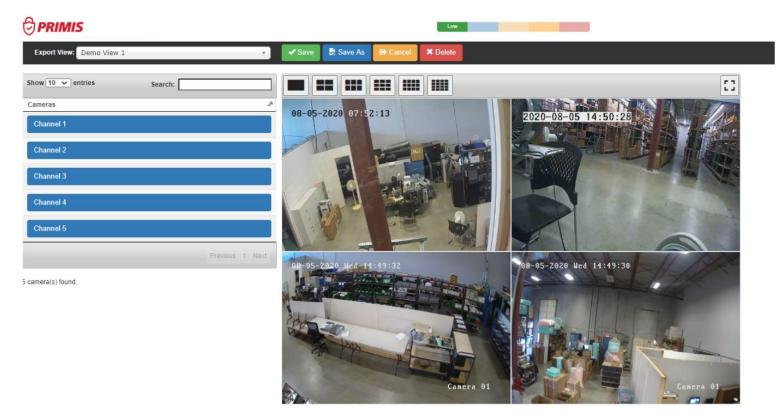
#### Figure 4: Channel Camera Icon Hover



#### Figure 5: Monitor Tab with Channel Camera



#### Figure 6: Pop-Out Channel Viewer with Save Options





#### **I ENTIV**

TECHNICAL DATA IS SUBJECT TO CHANGE WITHOUT NOTICE. REVISION DATE: 2023-08-04 Identiv (NASDAQ: INVE) is a global provider of physical security and secure identification. Identiv's products, software, systems, and services address the markets for physical and logical access control, video analytics and a wide range of RFID-enabled applications. For more information, visit identiv.com or email sales@identiv.com.

© Identiv, Inc. | All rights reserved. This document is Identiv public information.